

W 700 TECHNICAL CATALOG

GENERAL INFORMATION
TECHNICAL SPECIFICATIONS OF PROFILES
REINFORCEMENT PROFILES
ASSEMBLY OF PROFILES
ACCESSORIES



GENERAL INFORMATION

Exclusive specifications and benefits of UPVC doors and windows:

New UPVC windows with multi-glazed glasses are construction materials that are simply applicable with the common walls and, even, improve their functions.

The UPVC windows are easily usable, nicely depicted and in accordance with the above mentioned information, have a high grade of thermal and low sound conduction insulation. The technical specifications of the W 700 profile series, submitted the evidence and highly efficient documents of these products to the purchasers.

- 1. High grade of thermal transfer resistance and low sound-conduction capability of UPVC profile, creates comfort inside. Temperature-exchange resistance for the UPVC frame profile is equal to 0.93m2, grade C/W (class1), for the UPVC sash profile is equal to 0.88 m2, grade C/W (class1). prevention of the infiltration of the sound of traffic flow is also 35 decibels (in class B).
- 2. The special specifications of manufacturing UPVC profiles, provide the possibility of numerous manufacturing of different types of windows with multi-mode sliding systems, not only with using the standard essentials but also with anti-theft equipments, these profiles are suitable for the double-glazed glasses up to 32mm in thickness.
- 3. Galvanized reinforcements profile is contrived in order to increase the static strength inside the frame, sash and mullion profile.
- 4. The cross-sectional shape of the width of the profiles and the thickness of the UPVC networks guarantee the strength of the welded profiles (weld 90°c or weld in shape of V).
- 5. Special canal for installing locking mechanism (13 mm) provides the possibility of installation for amplifying equipment, therefore, the security and anti-theft characteristics increases in these products
- 6. Complete removal of undesirable moisture for use in seals and rubber gasket.
- 7. Height of the part that glass is contrived to protect the edges of the object from the Ultraviolet-Ray and UVB-Ray. Moreover, it makes the possibility of darkening and cooling of the indoor space minimum.
- 8. Double seal (outdoor and indoor), prevents excessive dryness and provides maximum protection against the wind and rain and prevents freezing of the pipes in below zero temperatures, therefore, it guarantees the resistance of temperature exchange and sound protection to be extremely high.



- 9. Applying high-standard UPVC raw-materials, guarantees the physical and chemical characteristics of the products produced from these raw productions. Durability in below zero temperatures, tensional strength, considerable toughness, thermal resistance, satisfaction level of quality and long life cycle are some of these characteristics.
- 10. UPVC profiles have health certificate for a wide range of users and are completely safe for the human health.
- 11. Because of the fireproof nature of the UPVC materials, UPVC profiles are incombustible. According to the fire-fighting certificate, UPVC profiles are in accordance with the fire-fighting rules and conforms to the combustibility rate G2 (limited ignition) and burning-rate B2 (medium-ignition).
- 12. It is possible to produce profile with any color spectrum and laminate coating.
- 13. The multi-glazed glass is the main part of the raw materials of UPVC windows. Based on the technical test of life cycle of the multi-glazed glasses, the longevity of these glasses could be guaranteed upto 20 years. Application of multi-glazed glasses has many advantages, for instance: increasing the temperature-protection (B2), decreasing noisiness (reduction of audio-disturbance about 30-50 decibel), moreover, these glasses are anti-freeze and anti-steam (upto temperature 40°c).

New technology provides the possibility of manufacturing two-phase pressure insulated glasses and thereupon promotion of the quality and reliability. Suitable function of UPVC door or window is not only limited to the technical features or the quality of applied necessities but also is dependent on the montage accuracy. The Experienced and Skillful manufacturers use new connections in manufacturing the products. The relation between windows and various opening systems has its own specifications and special connections. Based on the purchaser's request, creating exclusive user connections is possible (Reinforcement of heat and thermal insulation or water-proofing). UPVC profiles surfaces don't require being covered with color-layer and they are easy to protect. Because of being smooth and having polished surface, dust does not accumulate on the profiles. The UPVC windows that successfully have been installed and operated are very suitable insulators against the environmental conditions for the residential and administrative complexes. However, this insulation leads to excessive moisture. Sometimes, this results in wet windows and the walls, especially in the cases of lack of a good ventilation inside the house. One of the actions that are applicable to prevention in this cases, is repairing the ventilation with using the tools that make the air-stream limited. The UPVC windows with the mentioned tools could create a passing air-stream with the size of 1.2 mm., and, meanwhile, preventing air-dryness and condensation in the inside space.



For increasing the longevity of UPVC windows, it's necessary to take the following preventive measures once in a year:

- 1. All the moving components should be lubricated by appropriate lubricants.
- 2. Seals must be check on to make sure that they are in an ideal mood, it shall be more attention to the tires of the glass part (all the damaged tires should be replaced).
- 3. Water evacuation grooves (grooves of rain water), must be checked, and if it is necessary, they should to be cleaned.
- 4. Outer surface of the UPVC profiles should be cleaned with water, and if it is needed, with detergent. Avoid using oil, petrol and other similar materials which are oil-based.

Heat Protection:

The UPVC windows guarantee a high level of thermal protection in order to ensure inside comfort. W 700 Multi-hole profiles, they provide excellent heat insulation. The rate of these profiles is 1.3 Wt. /m2.

Sound Protection:

Audio-insulation depends on the manufacturing factors of UPVC windows to a large extent, nevertheless, not only the frame, sash and mullion profile, but also the type of glass and execution of its function has a high importance.

Humidity and Ventilation:

The UPVC windows also provide air-circulation in the buildings. Room ventilation is necessary in order to ensure keeping fresh air inside (in order to eliminating the causes of pollution like CO2) and to create natural heat ventilation (stream outlet). The human beings are one of the main sources of moisture in the building. The moisture increases with their breathing. It is completely obvious that, breathing of this air once happened and then the moisture should get out of the room, otherwise, could lead to density of humidity in the internal surface of the windows and the edge of the walls.

Constant humidity concentration in the air could lead to growth of fungus on the furniture, walls and ceiling. UPVC profiles are suitable heat protectors and usually don not sweat or freeze.



The specifications of the UPVC Profiles provide using the standard and anti-theft equipments and essentials. Moreover, filling the holes and grooves doesn't need any special equipment.

Maintenance of the UPVC Profile:

Maintaining the UPVC profiles is very easy. They don't need any special repair or care but several simple rules should be considered in order to save the life cycle of these windows.

Annual care of the UPVC windows:

Periodically, check the outer side of the windows and if necessary, clean the outer sides. Water drain slots must be checked and if necessary, they must be patched. The caulk rubbers should be checked. Pay attention to the rubbers which are associated with glass and in case of damage, they must be changed. All the mobile components must be lubricated using suitable lubrication.

Cleaning of UPVC Profiles:

The UPVC profiles can be cleaned with regular water and detergent. Do not use any detergent that can cause wear, including powerful organic compounds.

The dust from the production process as well as the installation of the window on which it is accumulated can easily be eliminated by ordinary water and warm water. The use of oil, petrol and other substances should be strictly avoided.

Damages caused by machining and unwanted holes can be repaired with special adhesives and then filled. Different filling tools can be used for this purpose, but the filled space should be as small as possible. The filled surface should then be polished using a roller. Surface roughness and small scratches can be eliminated by finishing the surface.

Damaged UPVC profiles caused by machining can be repaired with parts of the same damaged profile. A small piece of the same profile should be turned into dough in the boiling process with hot air and to be used to cover the damaged part. This operation must be performed after all the steps mentioned above have been applied.

Well-installed UPVC windows provide a high degree of insulation against environmental factors. However, this insulation leads to excessive moisture. Occasionally, the lack of proper ventilation leads to wet walls and windows.

The only way to prevent this condensation is to improve ventilation conditions. Improvement of ventilation by means of fittings that limit the air flow to a limited extent. The UPVC windows with the mentioned specifications can create as much as 1-2 mm airflow space and prevent indoor air from condensation.



Specification of Wintech UPVC Profiles:

Wintech UPVC Windows are produced using high-quality PVC compound in the best structural condition. In the production of Wintech profiles, the production method is used in extrusion mode. Continuous monitoring of production not only ensures the dimensional quality but also the quality of the produced profiles. Production profiles are in accordance with the RAL RG 716/1 requirements.

UPVC compound used in production: Wintech UPVC compound in compliance with EN 7748

Density: 1.46 g/cm3

Impact Strength (up to -40 °C): no crack or rupture

Resistance to windloads: Class C4/B4 according to EN 12210

Resistance to driving rain: Class 9A according to EN 12208

Permeability of air: Class 4 according to EN 12207

Tensile strength: $>= 40 \text{ N/mm}^2$

Elasticity of Modulus: >= 2500 N/mm2

Coeeficient of linear thermal expansion: 0.8*10-4 K-1

Thermal conductivity: 0.16 W/mK

Specific resistance: $1016 \Omega cm$

Fire behaviour: self extinguishing, flame retardant

Resistant to: acids, salts, salt solutions, bases, sea water, benzene, oil, lime,

cement, fumes of all sorts

Wall thickness: 2.8 - 3 mm

Possible processing techniques: boring, milling, sawing, filing, welding, grinding

Corner joints: welded

Types of openings: turn, turn and tilt, tilt, sliding, folding

Possible glass types: insulating or non-insulating glass types with all common glass

thicknesses between 4 and 32 mm.

Seals: **EPDM-TPV** and **TPE**

Seal Color: **BLACK**

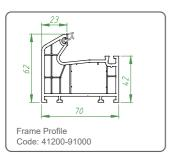
residential houses, high-rise buildings, schools, administrative Main application areas:

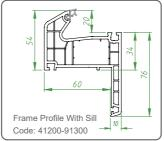
buildings, industrial buildings

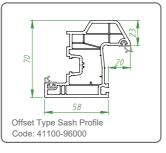
k = between 2.6 - 1.4 W/m2 K depending on the insulating glass

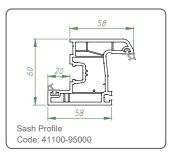
Coefficient of heat transfer: used.

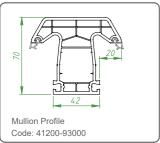


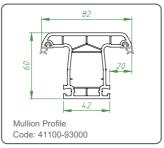


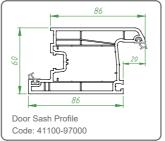


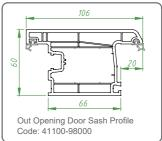


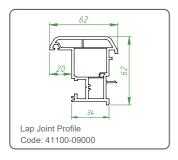




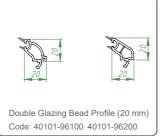




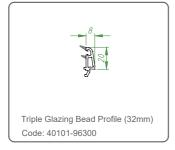


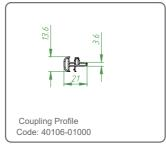


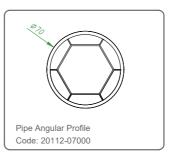


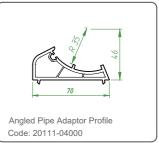


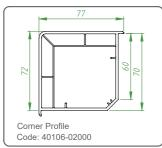


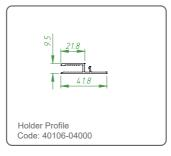


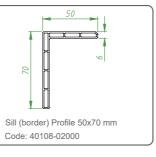


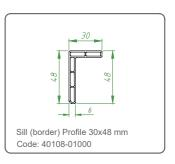


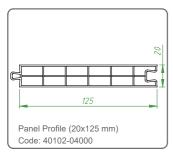


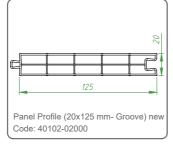


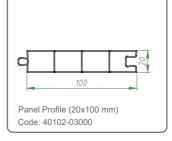


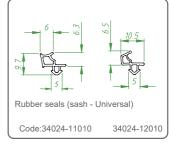






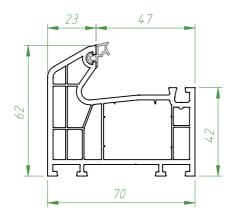


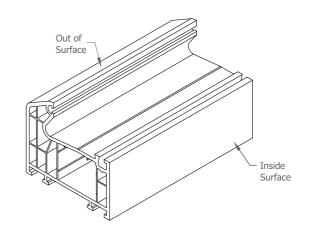






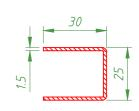
Frame profile



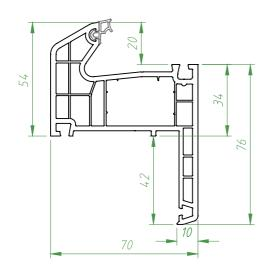


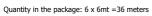
Quantity in the package: $6 \times 6mt = 36 \text{ meters}$

Code	White / Without Rubber	0	41200- 01000	Inside	Outside
	White / With Rubber	•	41200- 91000	Lmainate	Lmainate
	Brown Laminate / Golden Oak	0	41200- 31003	41200- 01001	41200- 01002
lie	Brown Laminate / Dark Oak	0	41200- 31033	41200- 01031	41200- 01032
Profile	Brown Laminate / Charcoal Brown	0	41200- 31053	41200- 01051	41200- 01052
	Gray Laminate / Wintech Gray	0	41200- 31063	41200- 01061	41200- 01062
O Without Rubber With Rubber					

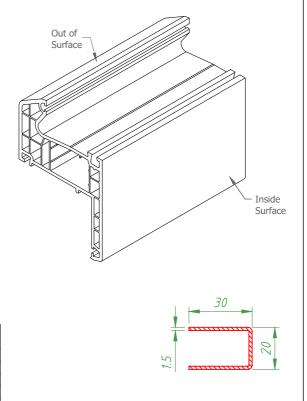


Frame Profile With Sill



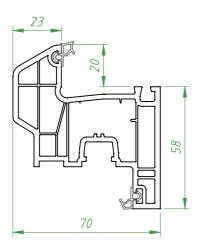


4	White / Without Rubber	0	41200- 01300	Inside	Outside		
Code	White / With Rubber	•	41200- 91300	Lmainate	Lmainate		
	Brown Laminate / Golden Oak	0	41200- 31303	41200- 01301	41200- 01302		
rofile	Brown Laminate / Dark Oak	0	41200- 31333	41200- 01331	41200- 01332		
임	Brown Laminate / Charcoal Brown	0	41200- 31353	41200- 01351	41200- 01352		
	Gray Laminate / Wintech Gray	0	41200- 31363	41200- 01361	41200- 01362		
0.14	O William to Dubbana A William						



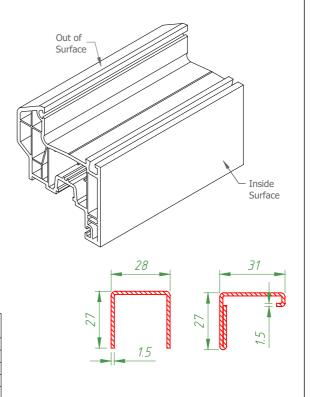


Offset Type Sash Profile

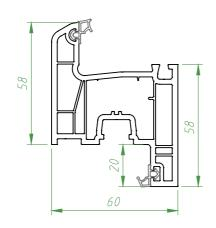


Quantity in the package: $6 \times 6mt = 36 \text{ meters}$

Code	White / Without Rubber White / With Rubber		41100- 06000 41100- 96000	11.10.00	Outside Lmainate							
	Brown Laminate / Golden Oak	0	41100- 36003	41100- 06001	41100- 06002							
Profile	Brown Laminate / Dark Oak	0	41100- 36033	41100- 06031	41100- 06032							
2	Brown Laminate / Charcoal Brown	0	41100- 36053	41100- 06051	41100- 06052							
_	Gray Laminate / Wintech Gray	0	41100- 36063	41100- 06061	41100- 06062							
~	ed to the America to				O MENT AND A MENT OF A							

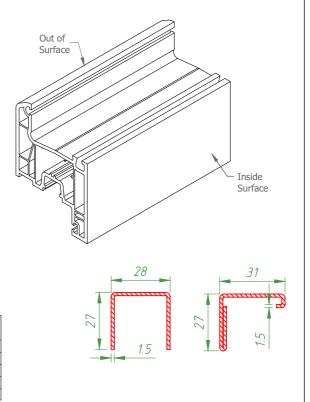


Sash Profile

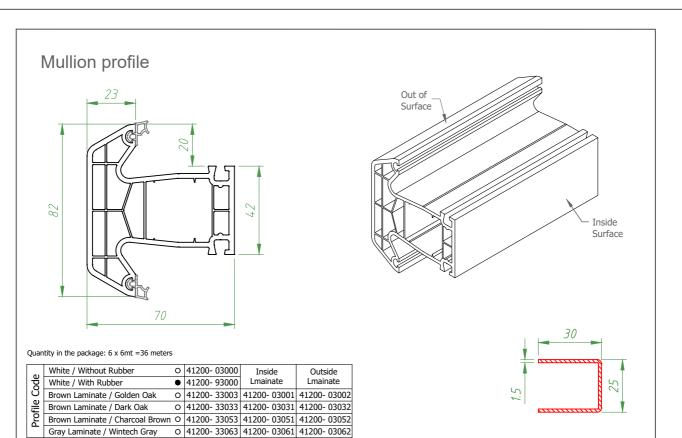


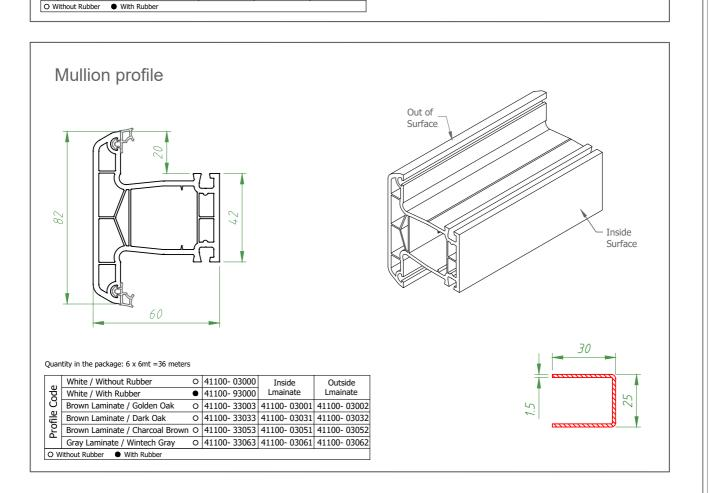
Quantity in the package: 6 x 6mt =36 meters

Profile Code	ge	White / Without Rubber White / With Rubber		41100- 05000 41100- 95000	11.0.00	Outside Lmainate
		Brown Laminate / Golden Oak	0	41100- 35003	41100- 05001	41100- 05002
	file	Brown Laminate / Dark Oak	0	41100- 35033	41100- 05031	41100- 05032
	² ro	Brown Laminate / Charcoal Brown	0	41100- 35053	41100- 05051	41100- 05052
	_	Gray Laminate / Wintech Gray	0	41100- 35063	41100- 05061	41100- 05062
Г) W	ithout Rubber With Rubber				

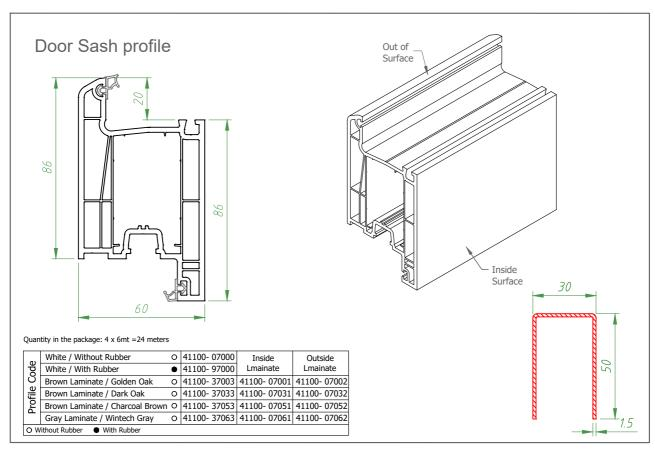


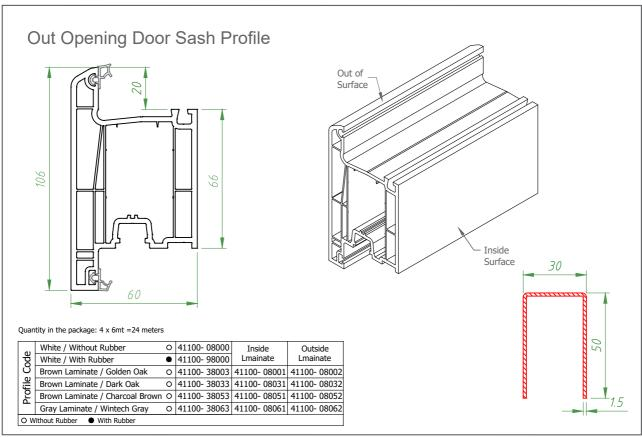






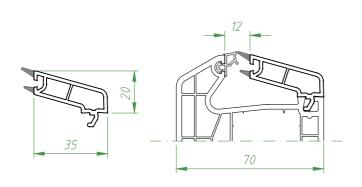


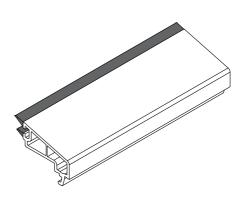






Single Glazing Bead Profile (4 - 6 mm)

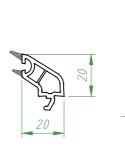


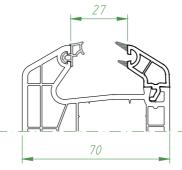


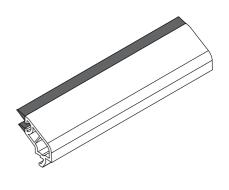
Quantity in the package: $20 \times 6mt = 120$ meters

Code	White / Without Rubber White / With Rubber	•	******* 40101- 96400	Inside Lmainate	Outside Lmainate
	Brown Laminate / Golden Oak	•	40101- 26402	******	******
Profile	Brown Laminate / Dark Oak		40101- 26432	******	******
2	Brown Laminate / Charcoal Brown	•	40101- 26452	******	******
_	Gray Laminate / Wintech Gray	•	40101- 26462	******	******
O W	/ithout Rubber With Rubber				

Double Glazing Bead Profile (20 mm)





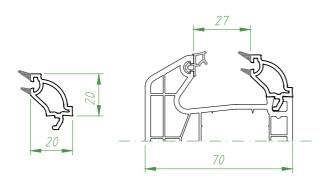


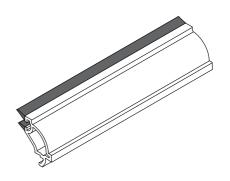
Quantity in the package: $30 \times 6mt = 180$ meters

4)	White / Without Rubber	0	*******	Inside	Outside
Code	White / With Rubber	•	40101- 96200	Lmainate	Lmainate
	Brown Laminate / Golden Oak	•	40101- 26202	******	******
rofile	Brown Laminate / Dark Oak	•	40101- 26232	******	******
Pro	Brown Laminate / Charcoal Brown	•	40101- 26252	******	******
1 -	Gray Laminate / Wintech Gray	•	40101- 26262	******	******
O Without Rubber With Rubber					



Double Glazing Bead Profile (20 mm)

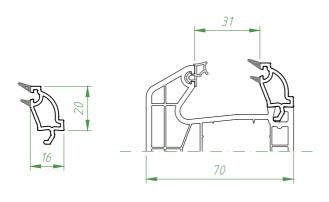





Quantity in the package: 30 x 6mt =120 meters

a)	White / Without Rubber	0	*******	Inside	Outside		
Code	White / With Rubber	•	40101- 96100	Lmainate	Lmainate		
	Brown Laminate / Golden Oak	•	40101- 26102	*******	*******		
Profile	Brown Laminate / Dark Oak	•	40101- 26132	******	*******		
잂	Brown Laminate / Charcoal Brown	•	40101- 26152	*******	*******		
_	Gray Laminate / Wintech Gray	•	40101- 26162	******	*******		
O Without Rubber With Rubber							

Double Glazing Bead Profile (24 mm)



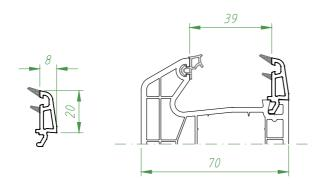



Quantity in the package: $30 \times 6mt = 180$ meters

4)	White / Without Rubber	0	*******	Inside	Outside
Code	White / With Rubber	•	40101- 96500	Lmainate	Lmainate
	Brown Laminate / Golden Oak	•	40101- 26502	******	******
rofile	Brown Laminate / Dark Oak	•	40101- 26532	******	******
Pro	Brown Laminate / Charcoal Brown	•	40101- 26552	******	******
1 -	Gray Laminate / Wintech Gray	•	40101- 26562	******	******
O Without Rubber With Rubber					



Triple Glazing Bead Profile (32 mm)

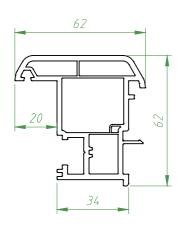


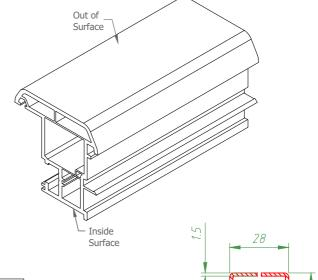


Quantity in the package: 30 x 6mt = 180 meters

۵,	White / Without Rubber	0	*******	Inside	Outside		
Code	White / With Rubber	•	40101- 96300	Lmainate	Lmainate		
	Brown Laminate / Golden Oak	•	40101- 26302	*******	*******		
Profile	Brown Laminate / Dark Oak	•	40101- 26332	******	*******		
ဥ	Brown Laminate / Charcoal Brown	•	40101- 26352	*******	*******		
_	Gray Laminate / Wintech Gray	•	40101- 26362	******	******		
O W	O Without Rubber With Rubber						

Lap Joint profile



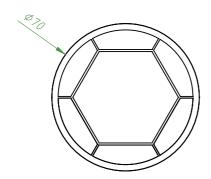


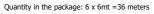
Quantity in the package: 6 x 6mt =36 meters

ſ	4)	White / Without Rubber	0	41100- 09000	Inside	Outside	
Code	ğ	White / With Rubber	•	*******	Lmainate	Lmainate	
		Brown Laminate / Golden Oak	0	41100- 39003	41100- 09001	41100- 09002	
	Profile	Brown Laminate / Dark Oak	0	41100- 39033	41100- 09031	41100- 09032	
	잁	Brown Laminate / Charcoal Brown	0	41100- 39053	41100- 09051	41100- 09052	
	_	Gray Laminate / Wintech Gray	0	41100- 39063	41100- 09061	41100- 09062	
Γ	o w	ithout Rubber O With Rubber					

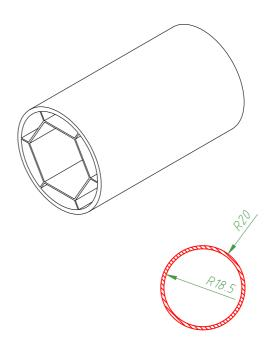


Pipe Angular Profile



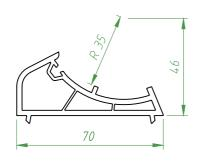


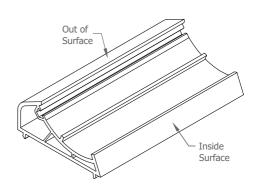
	Milete / Mileter to Dude ben	_	20112- 07000					
Code	White / Without Rubber	0	20112- 07000	00 0.00				
	White / With Rubber	•	******	Lmainate *				
	Brown Laminate / Golden Oak	0	20112- 37001	20112- 07003				
tile	Brown Laminate / Dark Oak	0	20112- 37031	20112- 07033				
Profile	Brown Laminate / Charcoal Brown	0	20112- 37051	20112- 07053				
_	Gray Laminate / Wintech Gray	0	20112- 37061	20112- 07063				
O W	O Without Rubber With Rubber							



* One side of the laminate includes 50% of the profile

Angled Pipe Adaptor Profile



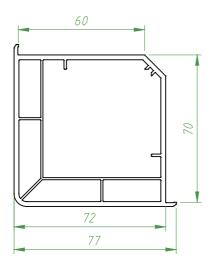


Quantity in the package: 12 x 6mt =72 meters

Profile Code	White / Without Rubber	0	20111- 04000	Inside	Outside	
	White / With Rubber	•	******	Lmainate	Lmainate	
		0	20111- 34003	20111- 04002	20111- 04003	
	Brown Laminate / Dark Oak	0	20111- 34033	20111- 04032	20111- 04033	
2	Brown Laminate / Charcoal Brown	0	20111- 34053	20111- 04052	20111- 04053	
1	Gray Laminate / Wintech Gray	0	20111- 34063	20111- 04062	20111- 04063	
O Without Rubber With Rubber						

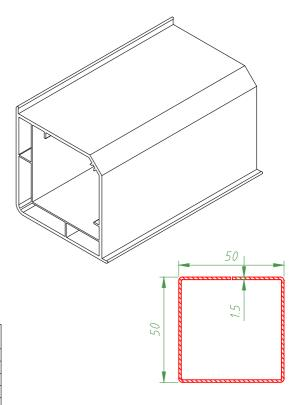


Corner Profile

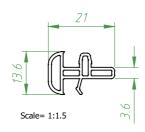


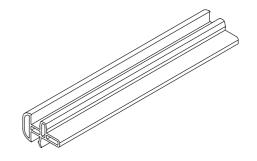


a)	White /	0	40106- 02000	Triblac	Outside			
Code	White / With Rubber	•	*******	Lmainate	Lmainate			
	Brown Laminate / Golden Oak	0	40106- 22003	******	*******			
tile	Brown Laminate / Dark Oak	0	40106- 22033	******	*******			
Profile	Brown Laminate / Charcoal Brown	0	40106- 22053	******	*******			
_	Gray Laminate / Wintech Gray	0	40106- 22063	******	******			
O 144	O Mithout Bubbar Mith Bubbar							



Coupling Profile



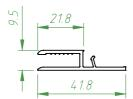


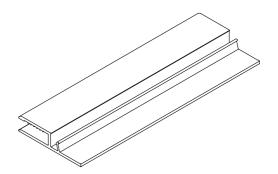
Quantity in the package: 30 x 6mt =180 meters

Code	White / Without Rubber	0	40106- 01000	
	White / With Rubber		******	
	Brown / Without Laminate	0	40106- 21000	
Profile	Gray / Without Laminate		40106- 61000	
입	*****	0	******	
_	******	0	*******	
O Without Rubber With Rubber				



Holder Profile

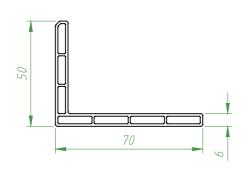


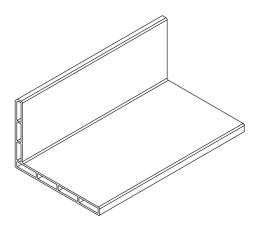


Quantity in the package: $20 \times 6mt = 120$ meters

4)	White / Without Rubber	0	40106- 04000	
Code	White / With Rubber		******	
	Brown / Without Laminate	0	40106- 24000	
Profile	Gray / Without Laminate	0	40106- 64000	
2	*****	0	******	
	******		******	
O Without Rubber With Rubber				

Sill (border) Profile - 50x70 mm



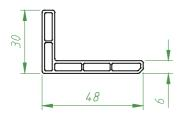


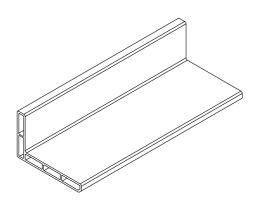
Quantity in the package: 12 x 6mt =72 meters

Code	White / Without Rubber White / With Rubber	•	40108- 02000 ******	Inside Lmainate	Outside Lmainate		
	Brown Laminate / Golden Oak	0	40108- 22001	******	******		
rofile	Brown Laminate / Dark Oak	0	40108- 22031	******	******		
Pro	Brown Laminate / Charcoal Brown	0	40108- 22051	******	******		
-	Gray Laminate / Wintech Gray	0	40108- 22061	******	******		
O W	O Without Rubber With Rubber						



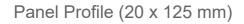
Sill (border) Profile - 30x48 mm

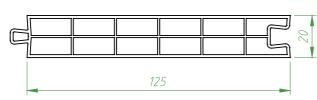


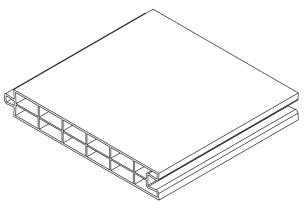


Quantity in the package: 12 x 6mt =72 meters

Code	White / Without Rubber White / With Rubber	•	40108- 01000 ******	Inside Lmainate	Outside Lmainate		
	Brown Laminate / Golden Oak	0	40108- 21001	******	******		
Profile	Brown Laminate / Dark Oak	0	40108- 21031	******	*******		
2	Brown Laminate / Charcoal Brown	0	40108- 21051	******	*******		
	Gray Laminate / Wintech Gray	0	40108- 21061	******	*******		
O W	O Without Rubber With Rubber						



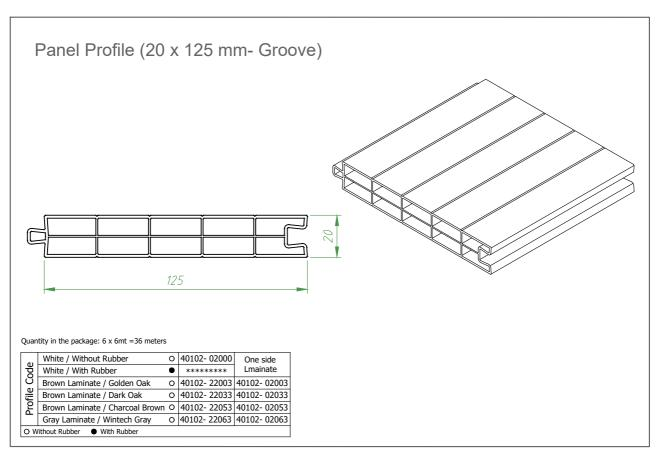


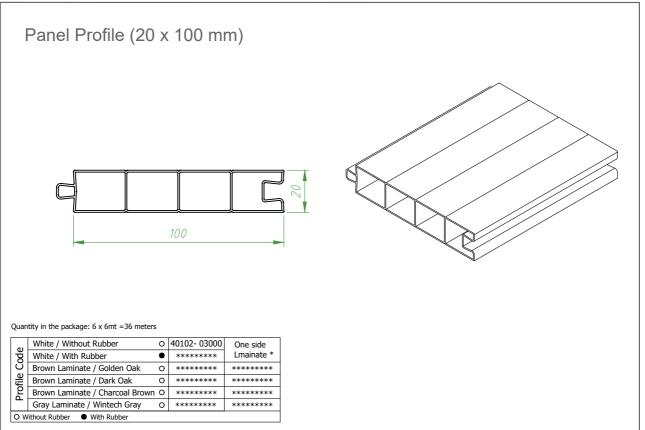


Quantity in the package: 6 x 6mt =36 meters

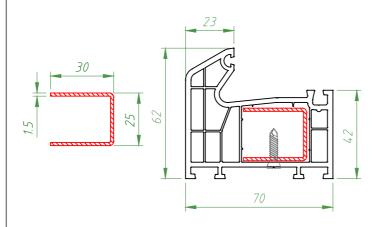
	۵.	White / Without Rubber	0	40102- 04000	One side		
1	Code	White / With Rubber	•	*******	Lmainate *		
		Brown Laminate / Golden Oak	0	40102- 24003	40102- 04003		
1	rofile	Brown Laminate / Dark Oak	0	40102- 24033	40102- 04033		
	2	Brown Laminate / Charcoal Brown	0	40102- 24053	40102- 04053		
1	_ [Gray Laminate / Wintech Gray	0	40102- 24063	40102- 04063		
Г	O Without Pubber Mith Pubber						

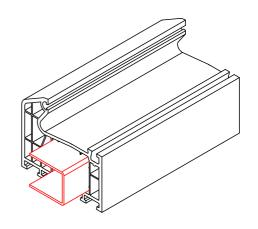






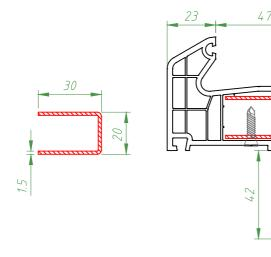


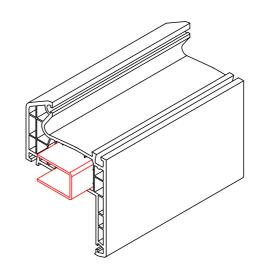




Thickness	Ix (cm) ⁴	Iy (cm) ⁴	Area	Weight
1.25 mm	0.96	1.15	101.6	797 gr /mt
1.5 mm	1.35	1.14	121.4	953 gr /mt
2 mm	1.70	1.48	159.4	1251 gr /mt

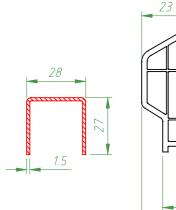
Galvanized Reinforcing Profile Systems

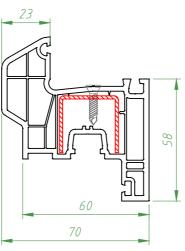


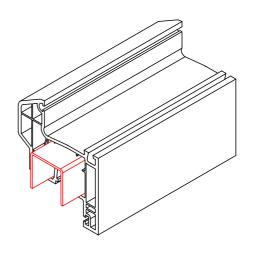


Thickness	Ix (cm) ⁴	Iy (cm) ⁴	Area	Weight
1.25 mm	0.70	0.89	95.39	749 gr /mt
1.5 mm	0.81	1.05	113.9	894 gr /mt
2 mm	1.02	1.36	149.4	1172 gr /mt



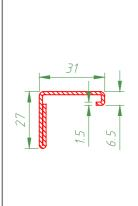


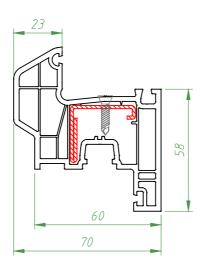


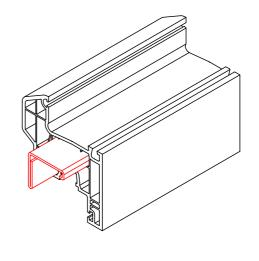


Thickness	Ix (cm) ⁴	Iy (cm) ⁴	Area	Weight
1.25 mm	0.75	1.35	97.9	768 gr /mt
1.5 mm	0.89	1.58	116.8	916 gr /mt
2 mm	1.15	2.01	153.4	1204 gr /mt

Galvanized Reinforcing Profile Systems

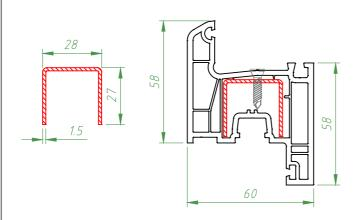


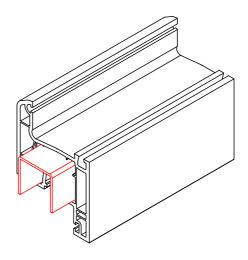




Thickness	Ix (cm) ⁴	Iy (cm) ⁴	Area	Weight
1.25 mm	0.38	1.56	104.3	818 gr /mt
1.5 mm	0.45	1.83	124.8	980 gr /mt
2 mm	0.6	2.30	168.3	1321 gr /mt



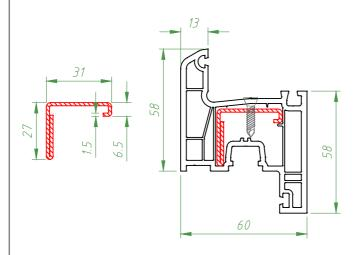


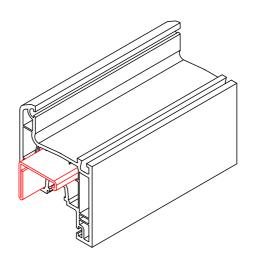


Thickness	Ix (cm) ⁴	Iy (cm) ⁴	Area	Weight
1.25 mm	0.75	1.35	97.9	768 gr /mt
1.5 mm	0.89	1.58	116.8	916 gr /mt
2 mm	1.15	2.01	153.4	1204 gr /mt

Reinforced profiles with a thickness of less than 1.25 mm are not approved.

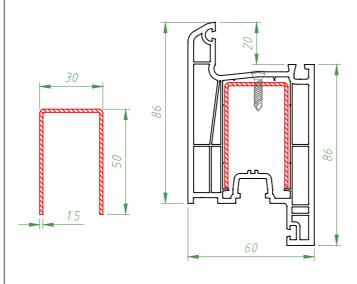
Galvanized Reinforcing Profile Systems

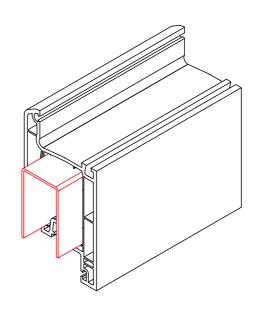




Thickness	Ix (cm) ⁴	Iy (cm) ⁴	Area	Weight
1.25 mm	0.38	1.56	104.3	818 gr /mt
1.5 mm	0.45	1.83	124.8	980 gr /mt
2 mm	0.6	2.30	168.3	1321 gr /mt



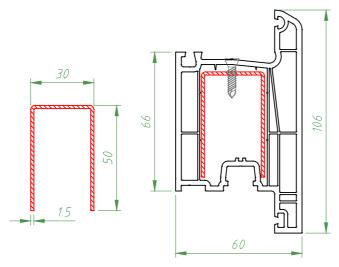


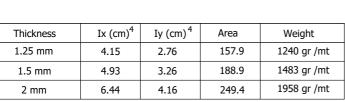


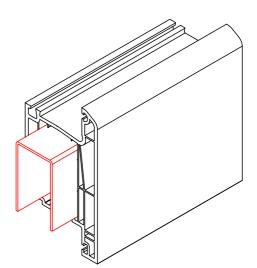
Thickness	Ix (cm) ⁴	Iy (cm) ⁴	Area	Weight
1.25 mm	4.15	2.76	157.9	1240 gr /mt
1.5 mm	4.93	3.26	188.9	1483 gr /mt
2 mm	6.44	4.16	249.4	1958 gr /mt

Reinforced profiles with a thickness of less than 1.25 mm are not approved.

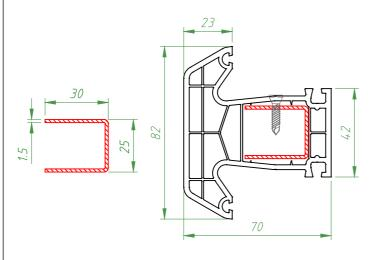
Galvanized Reinforcing Profile Systems

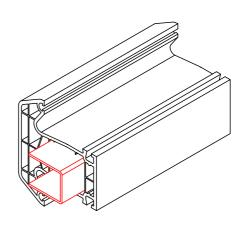








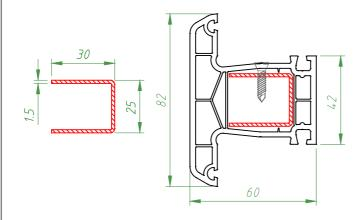


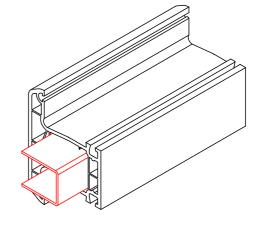


Thickness	Ix (cm) ⁴	Iy (cm) ⁴	Area	Weight
1.25 mm	0.96	1.15	101.6	797 gr /mt
1.5 mm	1.35	1.14	121.4	953 gr /mt
2 mm	1.70	1.48	159.4	1251 gr /mt

Reinforced profiles with a thickness of less than 1.25 mm are not approved.

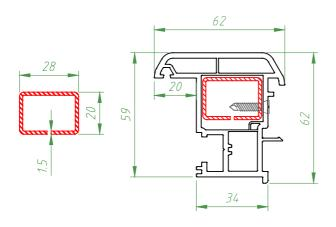
Galvanized Reinforcing Profile Systems

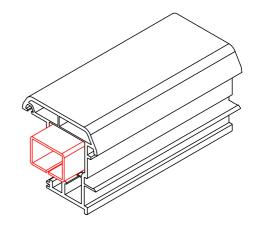




Thickness	Ix (cm) ⁴	Iy (cm) ⁴	Area	Weight
1.25 mm	0.96	1.15	101.6	797 gr /mt
1.5 mm	1.35	1.14	121.4	953 gr /mt
2 mm	1.70	1.48	159.4	1251 gr /mt



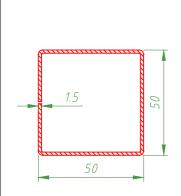


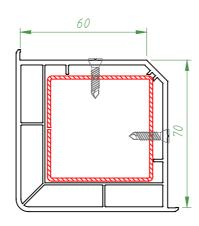


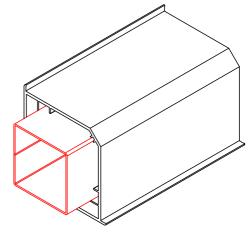
Thickness	Ix (cm) ⁴	Iy (cm) ⁴	Area	Weight
1.25 mm	0.72	1.26	116.5	914 gr /mt
1.5 mm	1.78	1.38	128.7	1010 gr /mt
2 mm	0.96	1.72	166.8	1310 gr /mt

Reinforced profiles with a thickness of less than 1.25 mm are not approved.

Galvanized Reinforcing Profile Systems

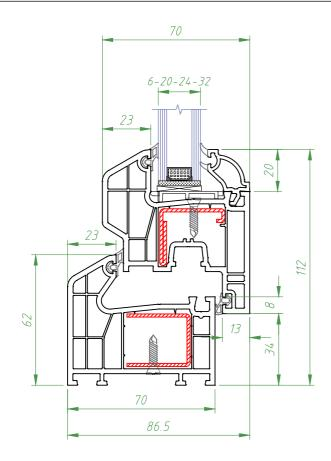


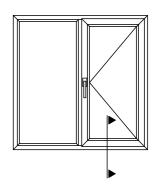


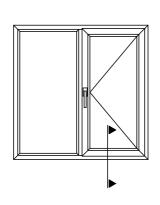


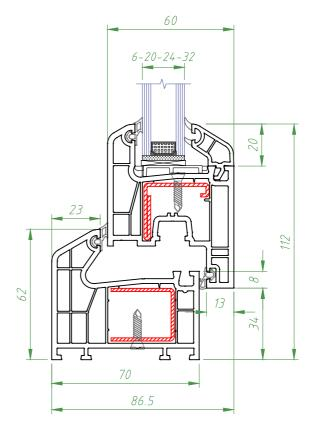
Thickness	Ix (cm) ⁴	Iy (cm) ⁴	Area	Weight
1.25 mm	9.51	9.43	240	1884 gr /mt
1.5 mm	11.22	11.13	286.2	2246 gr /mt
2 mm	14.46	14.34	376	2951 gr /mt



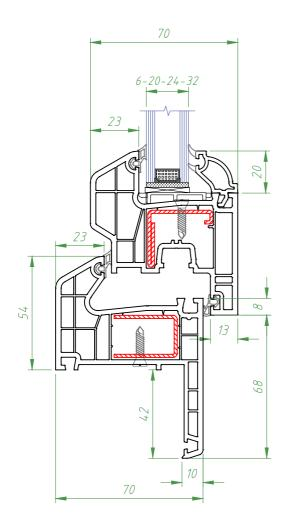


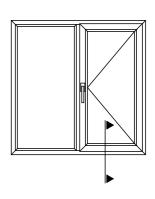


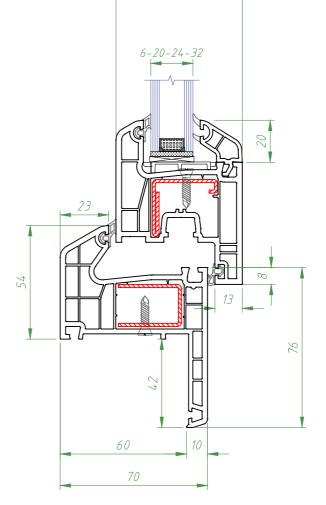




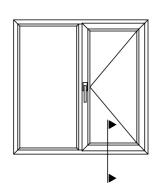




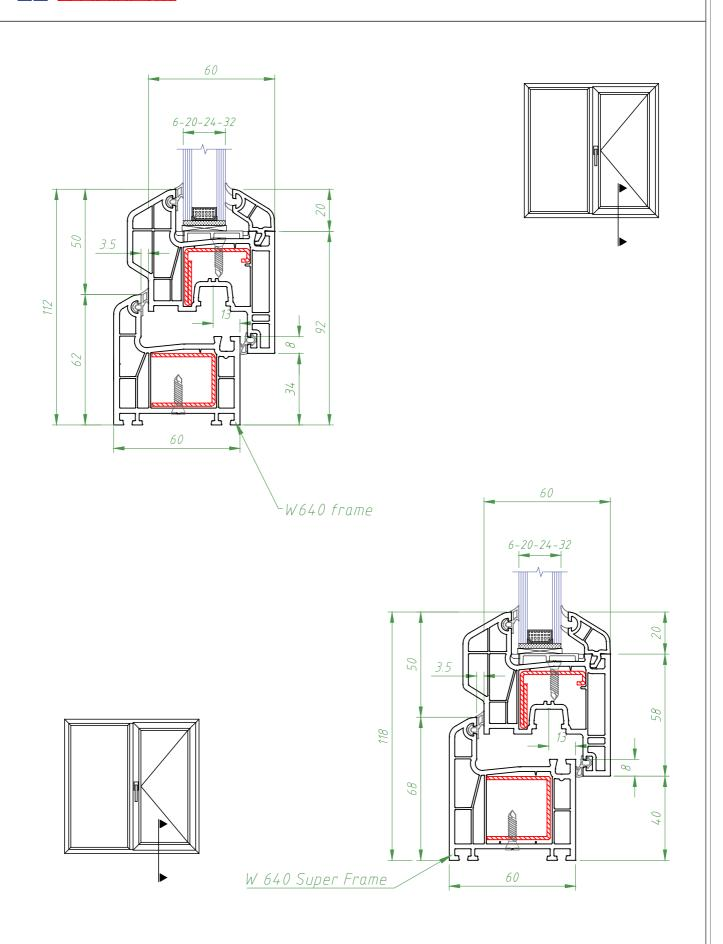




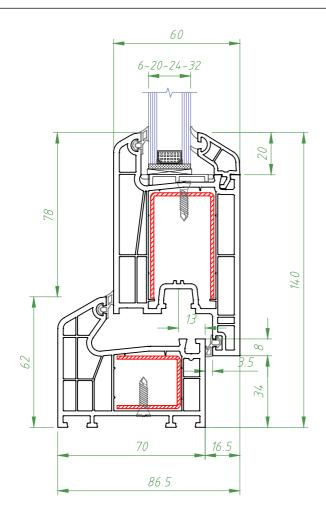
60





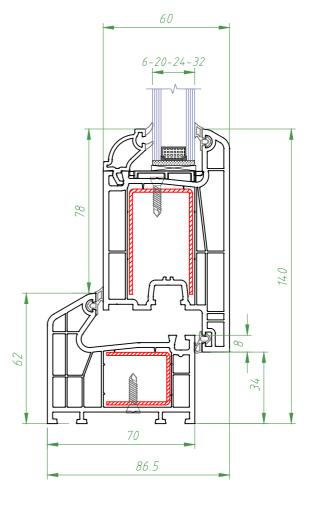






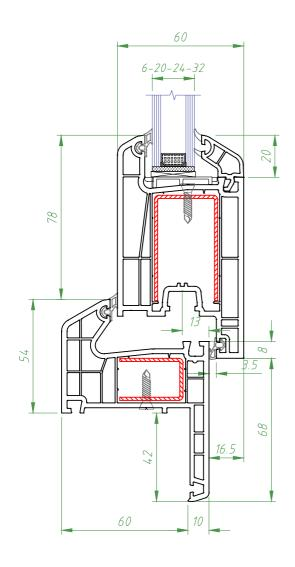


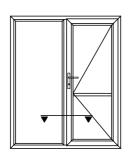




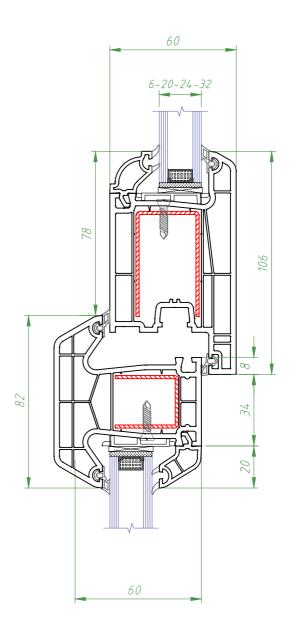




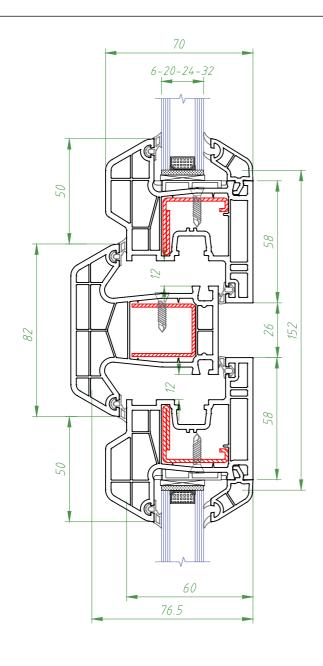




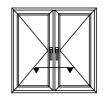


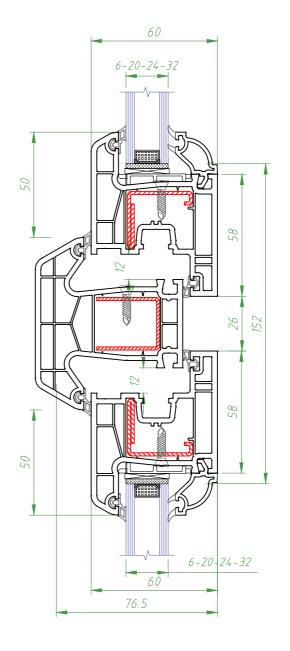


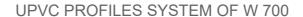




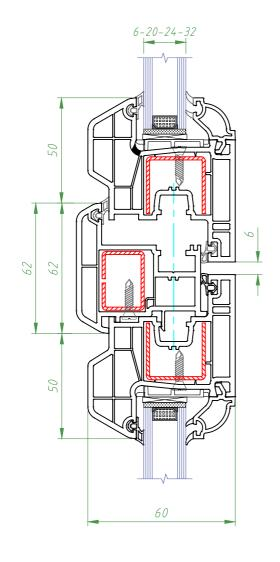




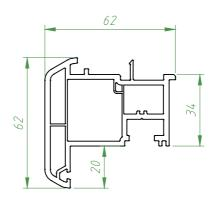


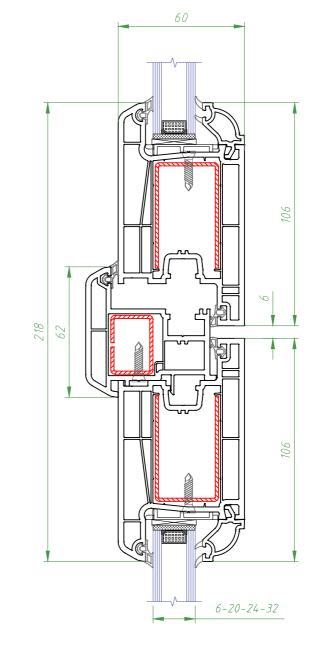




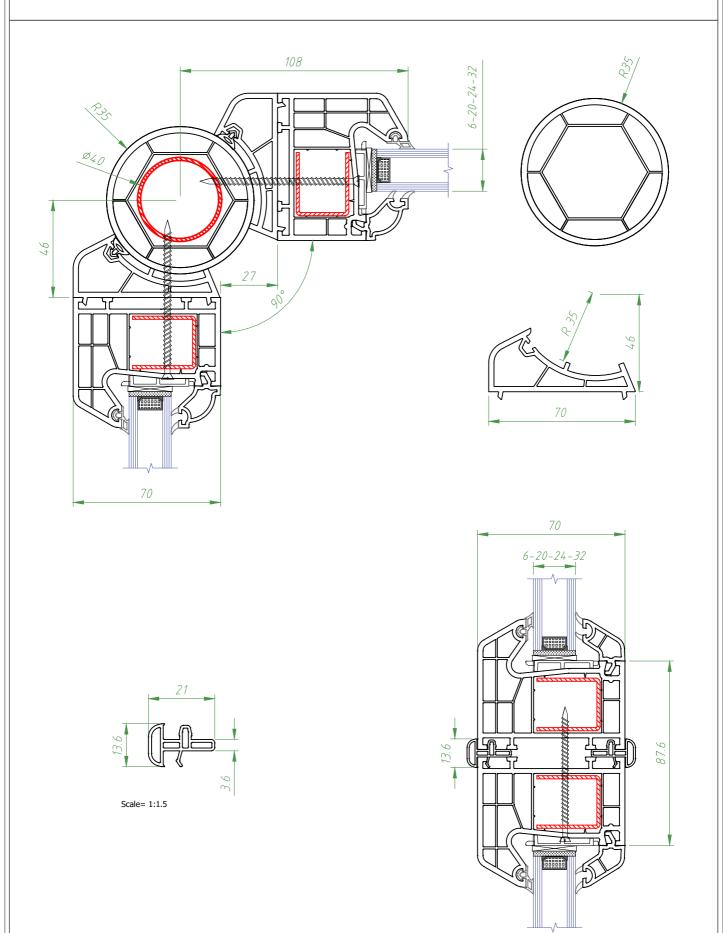




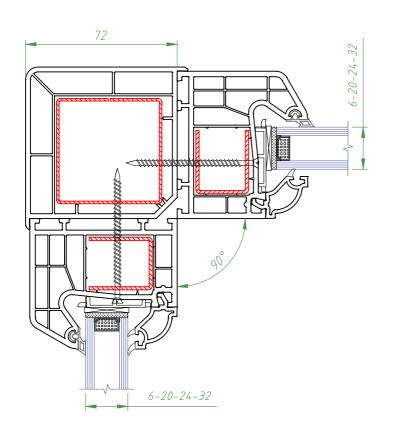


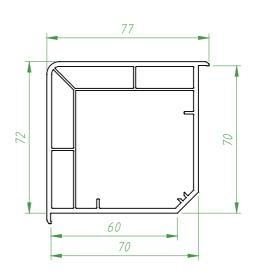


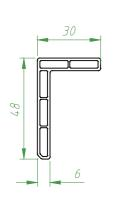


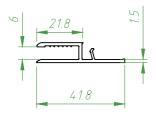


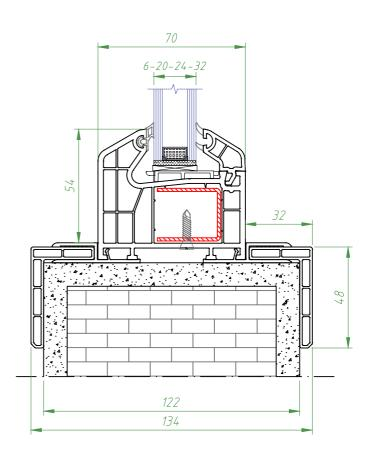




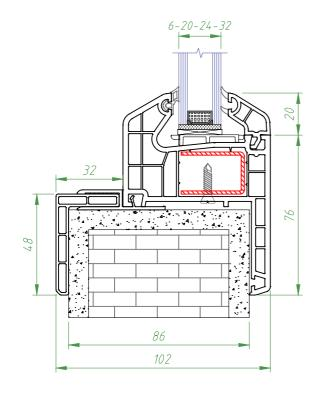


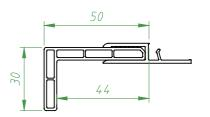


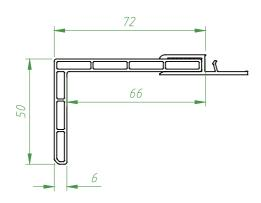


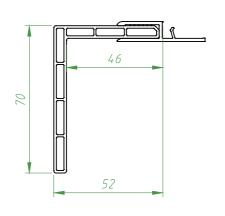


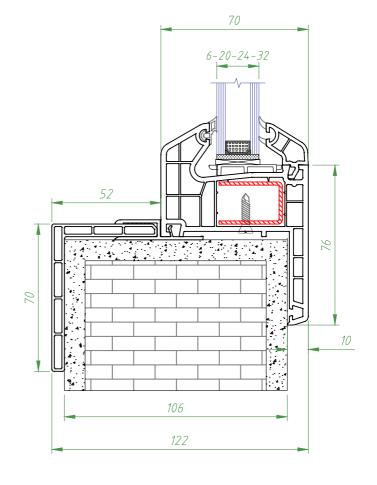




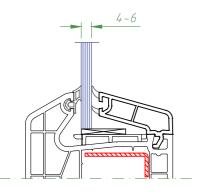




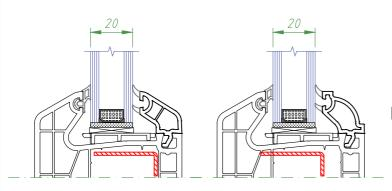




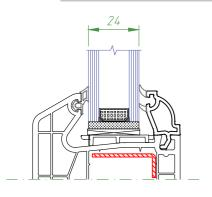




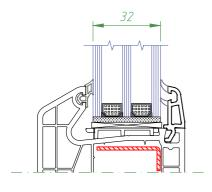
Single Glazed Bead 4 - 6 mm



Double Glazed Bead 20 mm



Double Glazed Bead 24 mm



Triple Glazed Bead 32 mm



STATIC CALCULATION General Information:

According to DIN 18056 standard, the mechanical strength of the corner fittings for an area larger than 9 meters or an area where the smaller part is greater than 2 meters should be calculated without any exceptions. There is usually no need to figure out these calculations for windows that are installed at short distances on the wall. However, vertical and horizontal intermediate components and interfaces should always be calculated.

In DIN 18056, the maximum deviation for these is given below:

For a thickness that has a storage space of up to 300 cm. Distance from space F=L/200

For the thickness of the storage space that is greater than 300 cm Distance from space F=L/300

Space is used when the insulated glass is used. production values are used, but the general rule is the distance from the space : F=L/300.

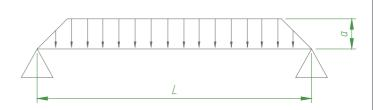
CALCULATION OF WINDOW:

a= Height of Loading cm

L= Distances Between Abutments cm

W= Wind Load: c.g (kN\m)

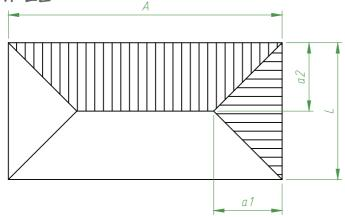
J = Moment of Inertia

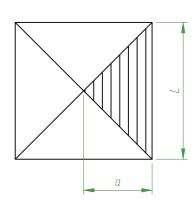


of	height of buliding	wind speed	dynan (Q)	nic pressure	multiplie coefficien p=cxQ		multiplied coefficient p=cxQ		factor of changing
forcing	mt	m/s	kp/m2	KN/m2	kp/m2	KN/m2	kp/m2	KN/m2	
Α	0-8	28.3	50	0.5	60	0.6	60	0.6	1.00
Α	8-20	3 <i>5</i> .8	80	0.8	96	0.96	96	0.96	1.6
A	20-100	42	110	1.1	132	1.32	132	1.32	2.2
А	> 100	45.6	130	1.3	156	1.56	156	1.56	2.6



CALCULATION IS PERFORMED WITH THE HELP OF A SAMPLE





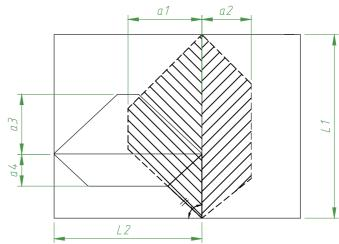
a = Width of Loading

L = Distance between Abutments

The distance between the supports (L) is the length of the floating rod. Width A is calculated assuming that a cross-section of 4 triangles is located on the square at the point of intersection.

There are loads of two triangles and two ropes on the rectangle.

SKETCH OF LOAD DISTRIBUTION ON WINDOW WITH VERTICAL AND MULLION PROFILE



a = Width of Loading (cm)

L = Distance of Abutment (cm)

If the graphic is drawn with scale, "a" is defined as width of loading.

The group that belongs to the load depends on the height of the building where the window will be installed.

For an example;

if the building has an altitude of 18 meters, this will include group B and all windows are accepted from the ground up to 18 meters for group B and the required computing will follow.



STATIC CALCULATION

Longevity and strength of the window against wind force against the UPVC window profile and the inertia of the reinforced (ly, lx) galvanizing profile are used in the production of the product. The main function of the reinforcing profiles used in doors and windows made of flexible PVC is used. It is a requirement to provide mechanical strength requirements that enable the corner fittings of the door and PVC windows to function properly.

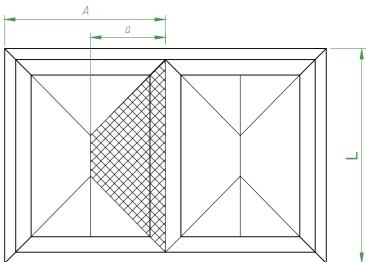
The shape and thickness of the reinforcement profiles are used to determine the maximum size of the window, in addition to the height at which the quadrilateral is installed and the wind power is also associated.

General rules:

Maximum bale Exterior Size in Figure.

The largest portion required is given as M.

The weight of the glass or panel is up to 25 kg / m, while the maximum measurements are inaccurate and inaccurate. Limitations imposed by the company providing the gallon should also be considered.



$Ix = \frac{W^4 L.a}{1920.E.f} (25-40 \left(\frac{a}{L}\right)^2 + 16 \left(\frac{a}{L}\right)^4)$
Ix = Required Moment of Inertia (cm ⁴)
W = Wind Load(N/mm) ²
E = Modulus of Elasticity (E = 2600 N/mm2 / E = 210.000N/mm 2)
f = Allowable Deflection (L / 300) cm
a = Width of Loading (cm)
L = Space of Abutment (cm)

0 - 8 m	60 kp/m ²	600 pa	0.0006 N/mm ²
8 - 20 m	96 kp/m ²	960 pa	0.00096 N/mm ²
20 - 100 m	132 kp/m ²	1320 pa	0.00132N/mm ²
> 100 m	156 kp/m ²	1560 pa	0.00156 N/mm ²



UPVC PROFILES SYSTEM OF W 700

MODULUS OF ELASTICITY = 210.000 N/MM2

Height Of Assembly = 0-8 mt Wind Pressure 60 kp/ m

	200																									
	190																									
	180																									
	170																									67.61
	160																							49.93	58.17	67.32
	150																					37.16	42.55	49.69	57.64	66.45
	140																		270	25.61	30.48	36.69	42.11	48.96	56.58	65.00
	130																	17.68	21.32	25.45	30.12	36.36	41.23	47.46	56.00	65.99
	120															11.85	14.50	17.55	21.02	24.96	29.4	34.37	39.92	46.09	52.92	60.45
A/2		10												8.37	9.97	11.75	14.27	17.16	20.44	24.16	28.33	33.00	38.20	43.98	50.36	57.39
/ a=	100	,										5.71	6.93	8.28	9.78	11.44	13.81	16.52	19.59	23.05	26.93	31.27	37.62	41.44	47.34	53.84
h of sash (cm)	06								3.03	3.75	4.64	5.64	6.77	8.02	9.41	10.94	13.13	15.63	18.46	21.65	25.22	29.19	36.09	38.51	43.90	49.83
= width of s	80							2.34	2.97	3.69	4.51	5.43	6.46	7.60	98.8	10.25	12.25	14.52	17.09	19.98	23.21	26.80	30.79	35.21	40.07	45.41
a = v	70			0.75	1.22	1.37	1.80	2.30	2.87	3.52	4.26	5.09	6.01	7.03	8.15	9.38	11.17	13.20	15.49	18.06	20.93	24.12	27.66	31.57	35.58	40.60
	09		0.54	0.74	1.01	1.34	1.72	2.16	2.67	3.24	3.89	4.61	5.42	6.31	7.28	8.35	9.92	11.69	13.68	15.91	18.41	21.18	24.25	27.63	31.36	36.45
	50		0.52	0.72	0.95	1.23	1.56	1.94	2.38	2.87	3.42	4.03	4.71	5.46	6.29	7.19	8.51	10.01	11.69	13.57	15.67	18.01	20.59	23.44	26.57	30.01
	40	0.34	0.48	0.64	0.84	1.07	1.34	1.65	2.00	2.40	2.85	3.35	3.90	4.51	5.17	5.90	6.97	8.18	9.54	11.06	12.76	14.64	16.72	19.02	21.54	24.31
	30	0.29	0.39	0.52	0.67	0.85	1.06	1.30	1.56	1.87	2.21	2.58	3.00	3.46	3.96	4.51	5.32	6.24	7.27	8.42	9.70	11.12	12.69	14.42	16.33	18.41
	20	0.21	0.28	0.37	0.47	0.59	0.73	0.89	1.07	1.28	1.50	1.76	2.04	2.35	2.68	3.05	3.60	4.21	4.90	5.67	6.53	7.48	8.53	69.6	10.97	12.36
		100	110	120	130	140	150	160	170	180	190	200	210	220	230	240	250	260	270	280	290	300	310	320	330	340

This moment of inertia chart is for double-glazed systems. f=H/300 <0,8 cm (Maximum permissible deviation)

Consult glass firms to determine type and features of the glass. Thickness of the glass alters for different distances and heights.

MODULUS OF ELASTICITY = 210.000 N/MM2

Height Of Assembly = 8-20 mt Wind Pressure 96 kp/ m

									L=	= h	eig	ght	of	sa	sh	(c	m)										
350	340	330	320	310	300	290	280	270	260	250	240	230	220	210	200	190	180	170	160	150	140	130	120	110	100			
22.21	19.87	17.54	15.51	13.66	11.97	10.45	9.07	7.84	6.74	5.75	4.88	4.29	3.75	3.28	2.81	2.41	2.04	1.72	1.43	1.17	0.95	0.76	0.59	0.45	0.33	20		
33.10	29.46	26.12	23.08	20.31	17.79	15.52	13.47	11.63	9.98	8.52	7.22	6.34	5.54	4.80	4.13	3.53	2.99	2.50	2.07	1.69	1.36	1.08	0.84	0.63	0.46	30		
43.73				26.76	23.43	20.41	17.70	15.27	13.09	11.15	9.44	8.28	7.21	6.24	5.36	4.56	3.84	3.21	2.64	2.14	1.71	1.34	1.02	0.76	0.54	40		
54.02	48.01	42.51	37.50	32.94	28.81	25.08	21.71	18.70	16.01	13.62	11.50	10.06	8.74	7.54	6.45	5.46	4.58	3.80	3.11	2.50	1.98	1.52	1.14	0.83	0.57	50		SELE
63.88		50.18		38.79	33.88	29.45	25.46	21.89	18.7	15.87	13.37	11.66	10.09	8.67	7.38	6.22	5.19	4.27	3.46	2.75	2.14	1.62	1.18	0.87		60		CT OF (
73.24	64.96		50.51	44.26	38.59	33.48			21.12	17.87	15.01	13.04	11.24	9.61	8.14	6.81	5.63	4.59	3.67	2.88	2.20	1.67				70	a	SELECT OF CORRECT T PROFILE
82.01	72.65		56.33	49.27	42.88	37.13	31.96	27.35	23.24	19.60	16.39	14.18	12.16	10.34	8.69	7.22	5.91	4.75	3.74							80	= width	T T PRO
90.14	79.74	70.24	61.61	53.78	46.71	40.35	34.64	29.54	25.02	21.02	17.50	15.06	12.84	10.83	9.03	7.42	6.00									90	width of sash (OFILE W
97.55		75.75		57.75	50.03	43.09	36.88	31.34	26.43	22.1	18.30	15.65	13.25	11.08	9.14											100	(cm) / ;	WITH RESPECT TO
104.1	91.82	80.57	70.36				38.65	32.71	27.46	22.83	18.79	15.95	13.39												110		a= A/2	SPECT
109.9	96.7	84.67	73.74	63.87	54.99	47.03	39.94	33.64	28.08	23.21	18.99															120		
114.8	100.7	88.00	76.41	65.96	56.58	48.18			28.29																	130		IND PRESSURE
118.8	104.0	90.52	78.34	67.37	57.54	48.76	40.98	270																		140		SURE
121.8	106.3	92.22	79.50	68.08	57.88																					150		
123.9	107.7	93.07	79.89																							160		
124.9	108.1																									170		
																										180		
																										190		
																										200		

This moment of inertia chart is for double-glazed systems.

f=H/300 <0,8 cm (Maximum permissible deviation)

Consult glass firms to determine type and features of the glass

Thickness of the glass alters for different distances and heights.



UPVC PROFILES SYSTEM OF W 700

MODULUS OF ELASTICITY = 210.000 N/MM2

Height Of Assembly = 8-20 mt Wind Pressure 96 kp/ m

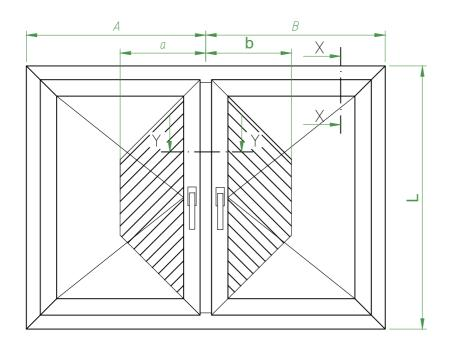
		200																										
		190																										
		180																										
		170																									148.75	171 77
		160																							109.85	127.97	148.1	170 37
		150																					79.55	93.60	109.31	126.80	146.18	167 58
		140																			56.34	67.05	79.11	92.63	107.71	124.47	143.00	163 43
		130																	38.90	46.90	55.98	66.25	62.77	90.70	105.06	120.99	138.59	134 13 143 24 151 21 157 96 163 43 167 58
		120															26.7	31.91	38.61	46.25	54.91	64.67	75.61	87.83	101.4	116.42	132.99	151 21
<	a = A/2		110												18.41	21.94	25.84	31.40	37.75	44.98	53.15	62.33	72.60	84.05	96.75	110.79	126.26	143 24
	(cm)/	100											12.57	15.24	18.22	21.52	25.17	30.39	36.34	43.09	50.70	59.25	62.99	79.41	91.17	104.16	118.45	134 13
141 - F 1 / 1 / 4 /0	width of sash (cm)	06									8.25	10.20	12.41	14.89	17.65	20.70	24.06	28.90	34.40	40.62	47.63	55.47	64.23	73.95	84.72	96.65	109.64	112 77 123 94
ľ	$a = w_1 dt_1$	80							5.15	6.53	8.12	9.92	11.95	14.21	16.72	19.50	22.54	26.95	31.95	37.60	43.95	51.05	58.97	67.75	77.45	88.15	06.66	112.77
		70				2.32	3.20	3.96	5.05	6.31	7.74	9.37	11.19	13.21	15.46	17.93	20.64	24.58	29.04	34.08	39.73	46.04	53.06	60.85	69.45	78.93	89.32	100.7
		09		1.21	1.63	2.23	2.94	3.78	4.75	5.87	7.13	8.56	10.15	11.92	13.88	16.03	18.38	21.82	25.71	30.10	35.01	40.49	46.59	53.34	08.09	00.69	77.99	87.83
		50	0.79	1.14	1.57	2.10	2.72	3.44	4.27	5.23	6.30	7.51	98.8	10.36	12.01	13.83	15.81	18.72	22.01	25.71	29.86	34.48	39.61	45.30	51.56	58.46	66.01	74.28
		40	0.75	1.05	1.41	1.84	2.35	2.95	3.63	4.41	5.28	6.27	7.36	8.58	9.91	11.38	12.98	15.34	18.00	20.99	24.34	28.07	32.21	36.79	41.84	47.40	53.48	60.13
		30	0.63	0.87	1.15	1.48	1.88	2.33	2.58	3.44	4.11	4.85	5.68	9.9	7.61	8.72	9.93	11.71	13.73	15.99	18.52	21.34	24.46	27.92	31.73	35.92	40.51	45.62
		20	0.46	0.62	0.81	1.04	1.30	1.61	1.96	2.36	2.81	3.31	3.87	4.48	5.16	5.90	6.71	7.91	9.26	10.70	12.47	14.36	16.46	18.77	21.32	24.12	27.19	30.54
			100	110	120	130	140	150	160	170	180	190	200	210	220	230	240	250	260	270	280	290	300	310	320	330	340	350
										((w	(cı) प 8	ses	ìo	14 ²	giə	Ч =	- Π									

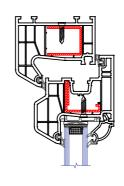
This moment of inertia chart is for double-glazed systems. f=H/300 <0,8 cm (Maximum permissible deviation)

Consult glass firms to determine type and features of the glass. Thickness of the glass alters for different distances and heights.



STATIC CALCULATION EXAMPLE





Section X X

Height of Window L = 180 cm

Width of Area A = 100 cm

Width of Area B = 100 cm

Width of Loading a = 50 cm

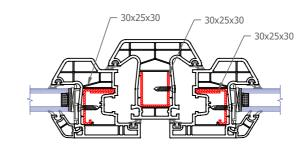
Width of Loading b = 50 cmHeight of Building h = 8 mtWind Pressure $q = 50 \text{ kp/m}^2$

Constant Multiply c = 1.2

Wind Load $w = g \times c = 50 \times 1.2 = 60 \text{ kp/m}$

Allowable Deflection L/300 F = 180 / 300 = 6 mm

Modulus of Elasticity E= 2.1x10⁶ kp/cm



Section Y Y

Ix = Required Moment of Inertia (cm⁴) Ix₁=
$$\frac{W L_{.a}^{4}}{1920.E.F}$$
 (25-40 $(\frac{a}{L})^{2}$ + 16 $(\frac{a}{L})^{4}$)

$$Ix_2 = \frac{W L^4 b}{1920.E.f} (25-40(\frac{b}{L})^2 + 16(\frac{b}{L})^4)$$



$$Ix_1 = \frac{0.00060 \times 180^4 \times 50}{1920 \times 21,100,000 \times 0.6} (25-40 \left(\frac{50}{180}\right)^2 + 16 \left(\frac{50}{180}\right)^4) = 2.87 \text{ cm}^4$$

$$Ix_2 = \frac{0.00060 \times 180^4 \times 50}{1920 \times 21,100,000 \times 0.6} (25-40(\frac{50}{180})^2 + 16(\frac{50}{180})^4) = 2.87 \text{ cm}^4$$

Height of Installation 0-8 m Wind Pressure 60kp/m²

			width of	sash a(cm)	
		20	30	40	50	60
	100	0.21	0.29	0.34	0.36	
cm)	110	0.28	0.39	0.48	0.52	
$\overline{}$	120	0.37	0.52	0.64	0.72	0.74
sash	130	0.47	0.67	0.84	0.95	1.01
of s	140	0.59	0.85	1.07	1.23	1.34
nt o	150	0.73	1.06	1.34	1.56	1.72
height	160	0.89	1.30	1.65	1.94	2.16
	170	1.07	1.56	2.00	2.38	2.67
=]	180	1.28	1.87	2.40	2.87	3.24
	190	1.50	2.21	2.85	3.42	3.89

Required maximum measurement at 180 cm height and 50 cm width is chosen from the chart.

Sum of
$$1x = 1x_1 + 1x_2$$

Sum of Ix on chart
$$Ix = Ix_1 + Ix_2$$
 2,87+2,87 = 5,74cm

With this calculation, the accuracy of the chart is verified.

System is considered as Sash + Mullion Profile + Sash.

Sash Reinforcement Ix = 2.01 cm (Thickness= 2mm) Mullion Reinforcement Ix = 1.48 cm (Thickness= 2mm) Sash Reinforcement Ix = 2.01 cm (Thickness= 2mm)

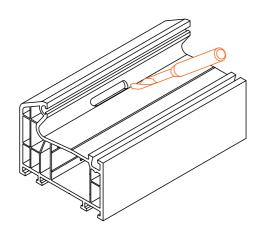
Total Ix in the System = 2.3 + 1.7 + 2.3 = 6.36 cm

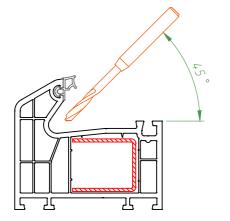
Total Ix of Reinforcement in the system > Required

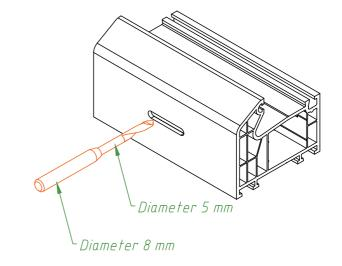
5.74 cm < 6.36 cm with the help of Reinforcement stated above, the window with reinforcement profile can be constructed.

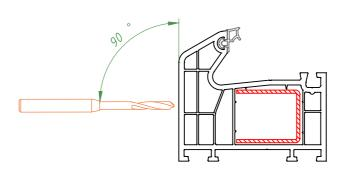


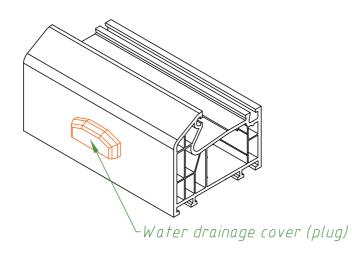
Drainage And Smoothing Out Pressure Holes

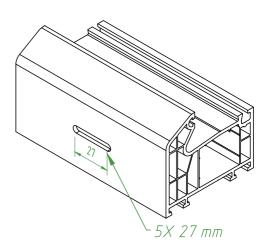






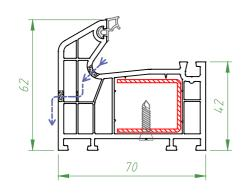


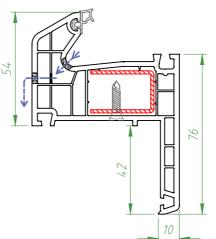


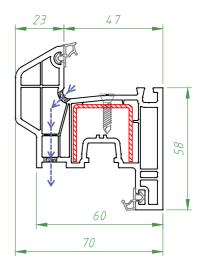


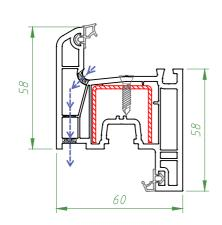


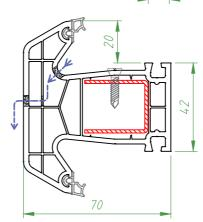
Drainage And Smoothing Out Pressure Holes

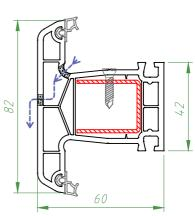


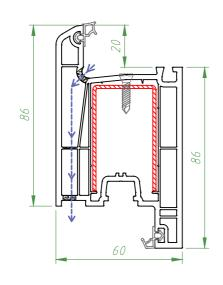


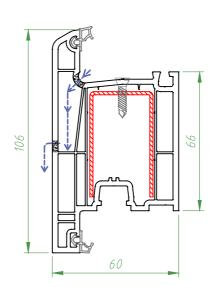












Profile Section Length - X<500 mm1 - Hole

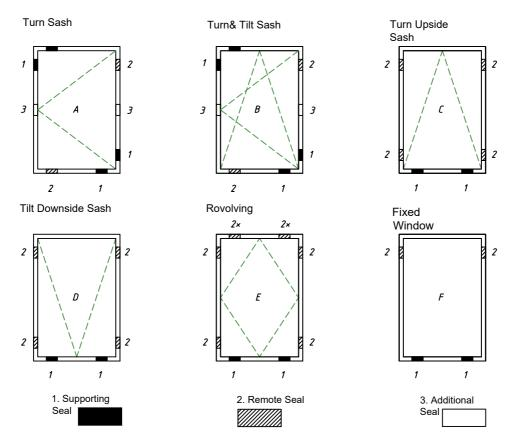
500mm<x-profile section's lenght<1000mm - 2 holes

1000mm<x-profile section's lenght<2000mm - 3 holes

2000mm<x-profile section's lenght<3000mm - 3 holes



Supporting Seal-in Case Of Revolving Sash



Supporting Seal-in Case Of Revolving Sash

To transport the final product, use special cork or plastic or foam corners to prevent curling or damage to products. All window components should be tight. The protective label on the profile is only after the window is installed.

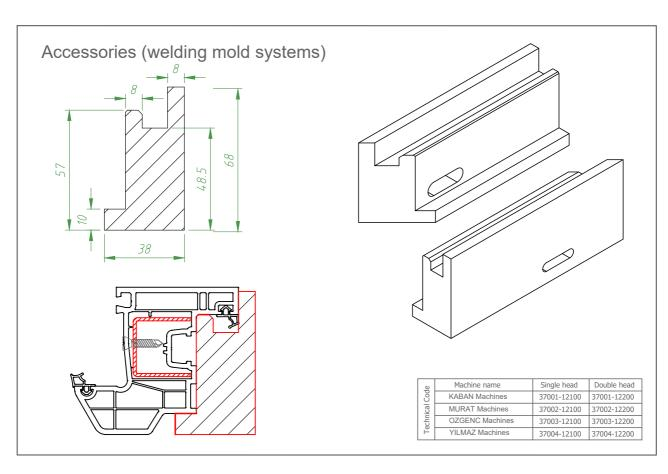
To adjust the window in place, use an anchor or bolts. Without an amplified profile, the hinged screw spacing is greater than 600 mm, or the reinforcement profile is 700 mm. The distance between the anchorage and the inner corner

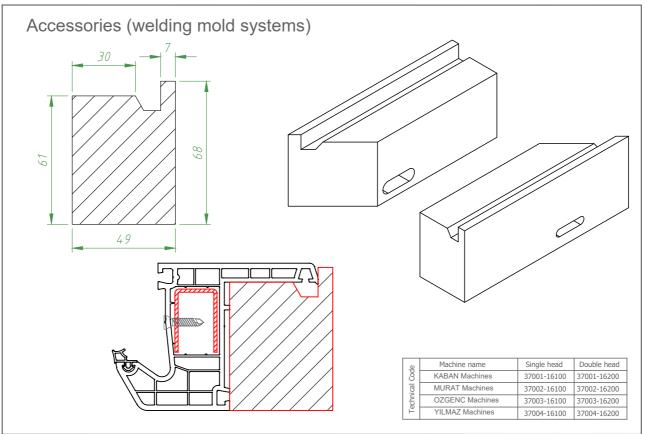
should not be less than 100 mm and between the support and the outer corner of 200 mm.

The fasteners are used to consider increasing the structural size of the windows during installation. The clamps stacked up and down the wall. Systems with no moving parts for better placement in a closed group. It is not advisable to fix the frame in the middle of the cross section of the profile or in the corners to the frame.

On the contrary, the windows with the above-mentioned specifications should be cleaned up. The bottom side of the window must be completely resistant to water penetration. The windows are installed in the frames and fitted. Wall holes should be filled with well-insulated materials. Exterior rubbers prevent rain from entering the inside. Internal rubber seals prevent condensation. The rubber seals should be flat and integrated.

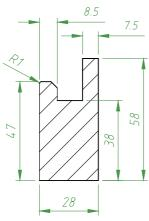




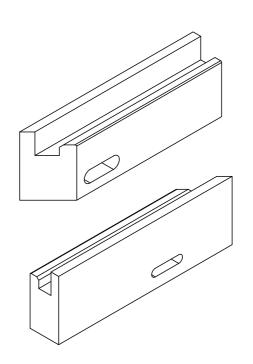


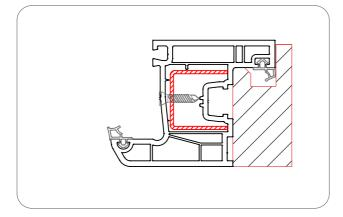


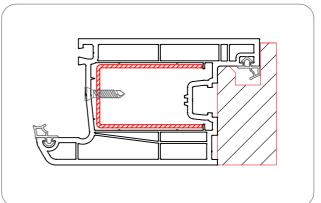
Accessories (welding mold systems)

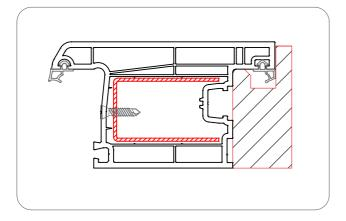


20	-	
		I
Machine name	Single head	Double head
KABAN Machines	36401-12100	36401-12200
MURAT Machines	36402-12100	36402-12200
OZGENC Machines	36403-12100	36403-12200
YILMAZ Machines	36404-12100	36404-12200



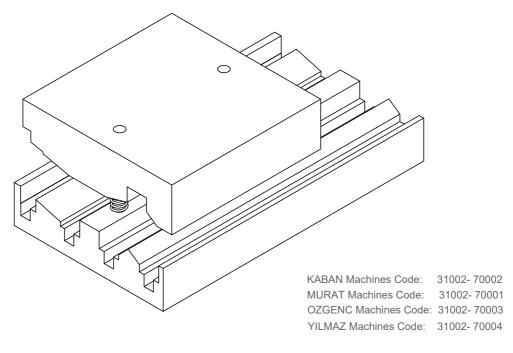


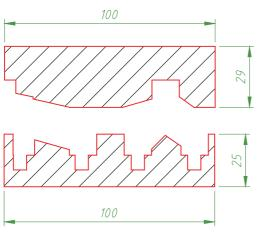


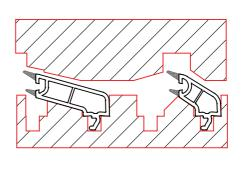


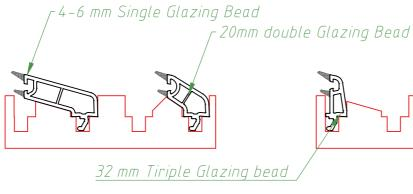


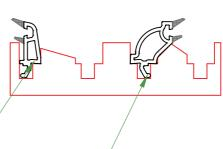
Accessories (Cutting Fixture)







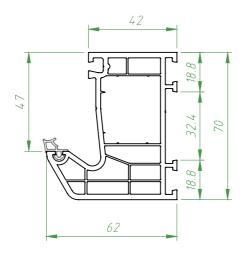


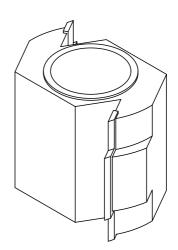


20 mm Double Glazing bead



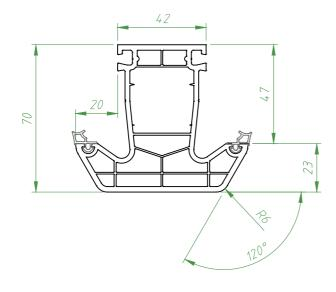
Accessories (Blade Cleaner - Frame Profile)

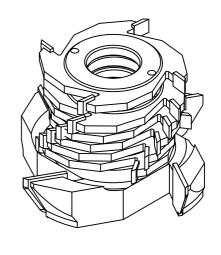




Code (Normal): 31001-70001

Accessories (Milling Blade - Mullion Profile)



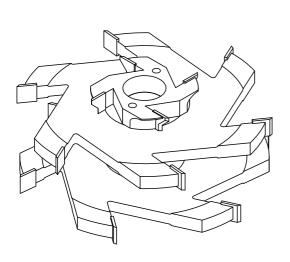


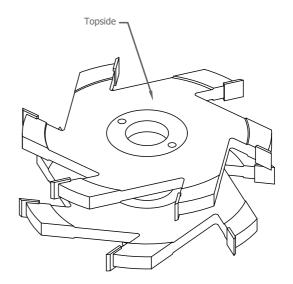
Code (Normal): 31001-70003

Code (elumatec Machines): 31001-70005

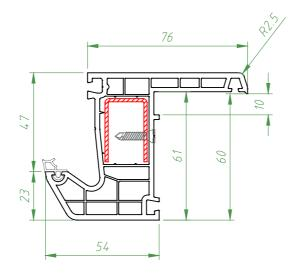


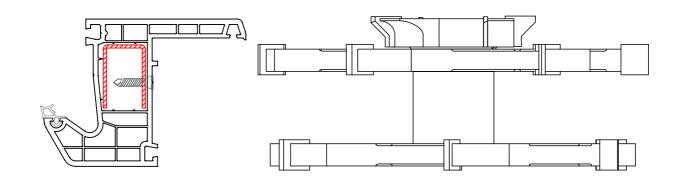
Accessories (Blade Cleaner - Frame Profile With Sill)





Code (Normal): 31001-70002

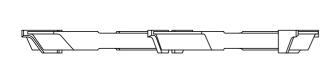




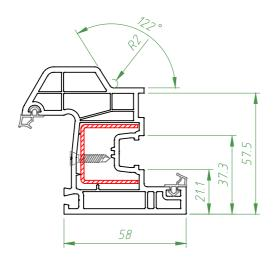


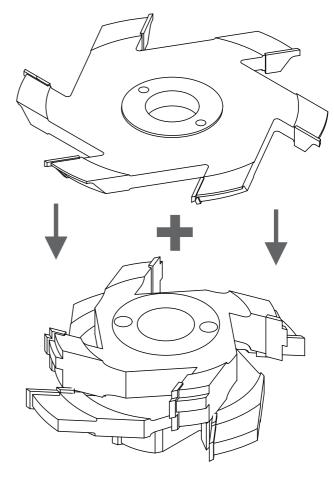
Accessories (Blade Cleaner - Offset Type Sash Profile)

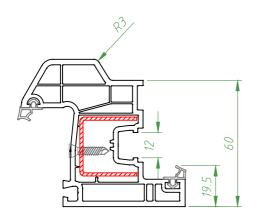
By mounting the opposite blade (NR4) to the W640 series Sash Blade, the offset type sash can be poured.

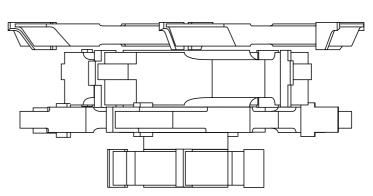


Code (Normal): 31001-64004



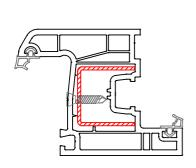


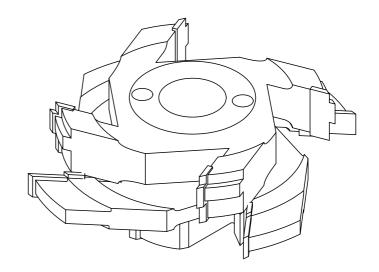






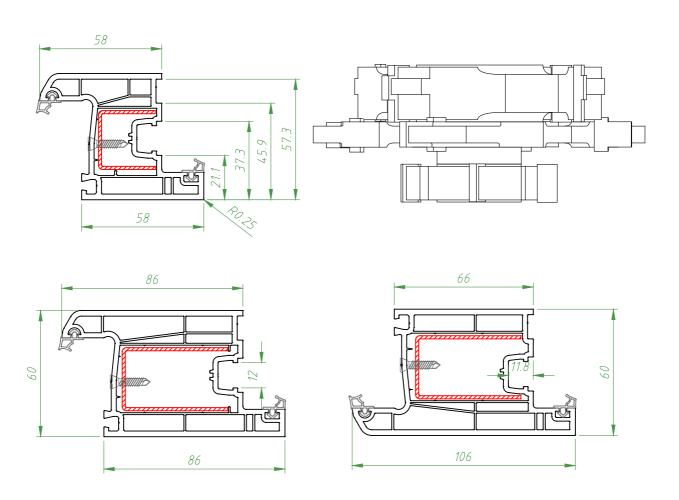
Accessories (Blade Cleaner- Sash Profile)





Code (Normal): 31001-64005

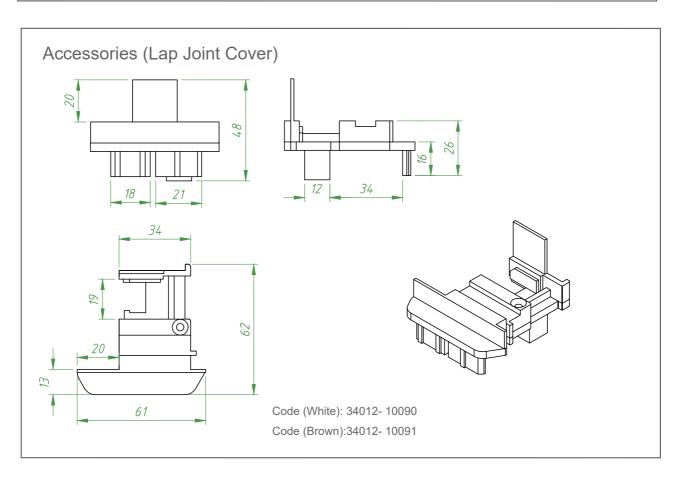
Code (elumatec Machines): 31001-64008





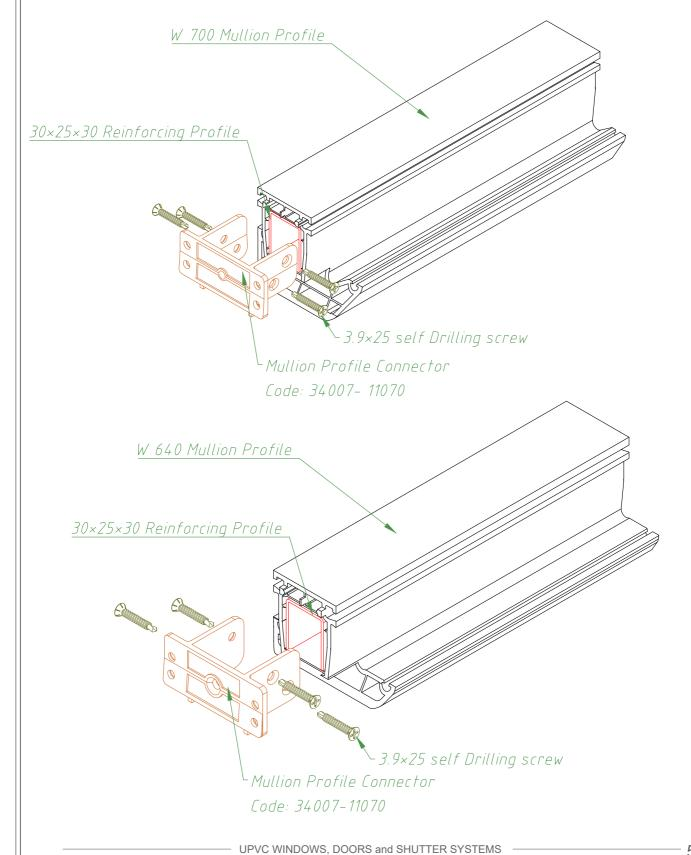
Code (Brown):34007- 11071

Accessories (Mullion Profile Connectors) 66 37 38 40.5 5.5 Code (White): 34007-11070





Assembling Accessories (Mullion Profile Connectors)



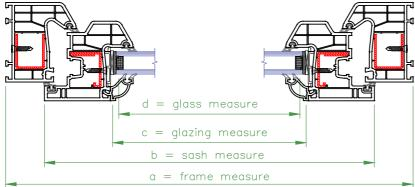


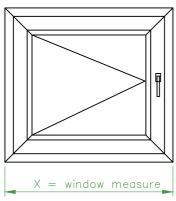
Technical Calculation



Calculations:

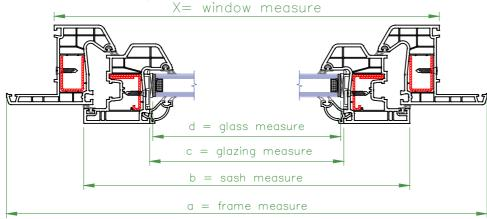
Frame Measure (a): X + 6Sash Measure (b): X - 62Glazing Measure (c): X - 184Glass Measure (d): X - 194





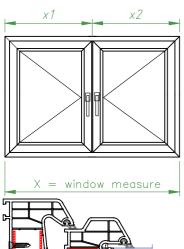
Calculations:

Frame Measure (a): X + 90Sash Measure (b): X - 46Glazing Measure (c): X - 168Glass Measure (d): X - 178





Technical Calculation



Calculations:

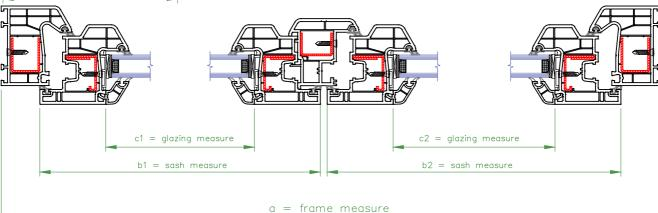
Frame Measure (a): X + 6

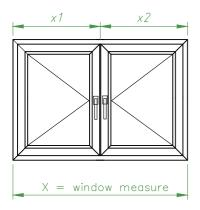
Sash Measure (b1): X1 - 31

Sash Measure (b1): X2 - 31

Glazing Measure (c1): X1 - 153

Glazing Measure (c2): X2 - 153





Calculations:

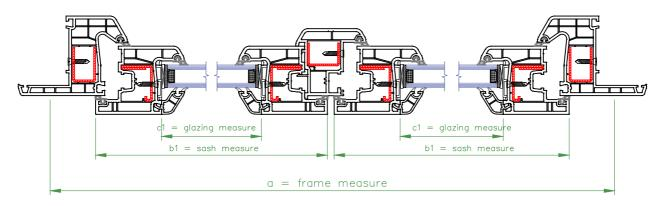
Frame Measure (a): X + 90

Sash Measure (b1): X1 - 23

Sash Measure (b1): X2 - 23

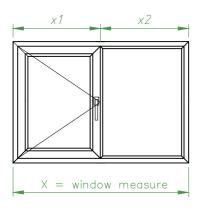
Glazing Measure (c1): X1 - 145

Glazing Measure (c2): X2 - 145



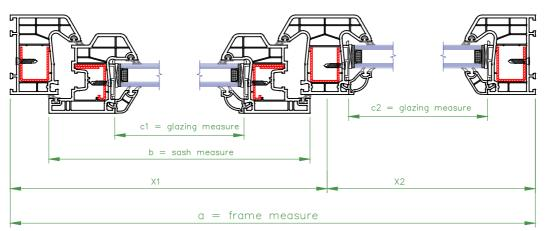


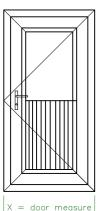
Technical Calculation



Calculations:

Frame Measure (a): X + 6Sash Measure (b): X1 - 41Glazing Measure (c1): X1 - 163Glazing Measure (c2): X2 - 63





Calculations:

Frame Measure (a): X + 6Sash Measure (b): X - 62Glazing Measure (c): X - 240Glass Measure (d): X - 250

